# 2021 Results Announcement

PICC Group (601319.SH 1339.HK)

**PICC P&C (2328.HK)** 

By attending the meeting including this presentation or reading materials related to this presentation, you are agreeing to be bound by the following restrictions:

This presentation has been prepared by the People's Insurance Company (Group) of China Limited (the "Company"). No representation or warranty, expressed or implied, is given as to the fairness, accuracy, completeness or correctness of any information contained herein and they should not be relied upon as such. The Company shall have no liability whatsoever (in negligence or otherwise) for any loss howsoever arising from this presentation or its contents or otherwise arising in connection with this presentation. The information contained herein may be updated, refined, revised, verified or modified, and may be subject to material changes.

This presentation is based on economic, regulatory, market and other conditions as they exist on the date hereof. You should understand that future developments may potentially affect the information contained in this presentation and that the Company shall have no obligation to update, revise or reaffirm the information set forth in this presentation.

The information contained herein includes certain forward-looking statements or statements which are potentially of a forward-looking nature. Such statements typically contain the words "will", "expects", "anticipates", and similar expressions. Forward-looking statements are related to future events and are subject to future happenings, and hence involving risks and uncertainties. Given these uncertainties, such forward-looking statements should not be relied upon. The Company shall have no liability to update forward-looking statements or revise the forward-looking statements to reflect future events or developments.

distributed to any other parties, in whole or in part.

Note: The Group's A-share report is prepared in accordance with Chinese Accounting Standards ("CAS"), and the H-share results announcement is prepared in accordance with International Financial Reporting Standards ("IFRS"). The GAAP differences are stated in the attached schedule. The figures presented in this report are data under CAS.

#### Disclaimer

### This presentation and the information contained herein are for your reference only and may not be copied or













# Chairman's Statement

# LUO Xi

Chairman, PICC Group Chairman, PICC P&C

"To be Prominent" **Strategy Achieved Initial Success** 

-The ability to integrate into the national strategy was strengthened

-The direction of high quality development was clearly defined

-More warmth was delivered out of our customer service





"To be Prominent" Strategy to Deliver More Fruitful Achievements



2

Strategic Projects

**3** Technology Empowerment

4 Social Responsibility







# Results Overview

# WANG Tingke

Vice Chairman and President, PICC Group

# Results Overview

#### Gross Written Premiums (GWPs) RMB585.42b1

+ 3.9%

Net Profit Attributable to Equity Holders of the Company RMB21.64bn

+ 7.8%

Motor Insurance Combined Ratio 97.3%

Non-motor Insurance Premiums Growth Rate 16.1% Life & Health Embedded Value RMB127.61bn

+ 8.8%

#### Net Assets Attributable to Equity Holders of the Company RNB219.13b1

+ 8.4%

#### Fortune 500 Ranking

No. 90

Up 22 places from last year

**Total Investment Yield** 

RMB63.07bn + 11.2% **Cash Dividends** 

RMB0.164 per share + 5.1%





# Adhere to profitable development

#### Reducing Risk

Optimizing Structure

#### Disposing High-risk Business and Reducing Low-value Business

#### **Further Optimizing Business Structure**

- The contribution of household vehicle insurance to motor insurance premiums increased by 1.0ppt
- The contribution of Individual non-motor insurance to non- motor insurance premiums increased by 3.9ppts





# Adhere to profitable development

Insurance liability reserves increased by RMB9901

Enhancing Capital Strength

Improving Profitability

Net cash flow from operating activities reached RMB72.7bn, +128.2%

regulatory requirement

### RMB35.9bn

Total profit +13.4%

# Solvency ratio Significantly higher than



# Exploring New Development Drivers via "6 strategic services"

#### **Rural Revitalization**

- "Xiangcunbao" ,a product mix facing the rural areas, achieved a premium income of RMB26.46bn, up by 12%,providing an insured amount of RMB47tn to over 200mn customers
- Planting insurance upgraded towards "price and income protection", with full cost insurance and income insurance premiums surged nearly 3 times
- High-standard farmland IDI insurance premiums spiked 143%, with accumulated sum insured of over RMB175.2bn

#### **2** Smart Transportation

- Serving 88.77mn motor insurance customers
- Guiding customers to improve driving behaviors on their own initiatives through differentiated pricing
- Early warning of dangerous driving behaviors on commercial vehicles leveraging IoT technology, with 2.49mn times of warning services provided
- "Sync with Traffic Police" (a motor customer service initiative provided through the cooperation with traffic police department) covered 332 prefecture-level cities in 31 provinces (municipalities) and autonomous regions, with services provided over 5mn times

#### **3** Health and Elderly Care

- Underwriting over 1,500 social security programs, serving over 800mn people
- In-depth participation in the elderly commercial pension trials
- Innovatively building collaborative medical rooms in the workplace of corporate customers to improve customer loyalty
- Integrating healthcare, medicine and medical insurance resources, forging partnership with 7,000 hospitals nationwide



# Exploring New Development Drivers via "6 strategic services"

#### Environmental Protection

- Early Strategic layout in NEV insurance, with insured NEVs exceeding 29.26bn and premiums income over RMB11.91bn, up by 88.2% and 83.9% respectively
- Expanding photovoltaic clean energy insurance business and providing product quality liability insurance to photovoltaic equipments, with sum insured of RMB55bn
- Bringing forth the new green financial model of "forestry carbon sink + forestry insurance"
- First in the industry to launch "Carbon Peaking and Neutrality" themed asset management products, with a size of RMB21.4bn

#### **Tech Innovation**

- **Circuit Insurance Pool**
- Providing tech liability insurance to high-end technologies, with sum insured of RMB406.2bn
- The exclusive insurer of Zhurong Mars Rover
- Launching PE funds in key regions, offering capital support for hightech enterprises

Providing liability insurance to the first sets of major technological devices, new materials and the first edition of software applications. Leading the foundation of Integrated

#### **6** Social Governance

- Chengshibao", a product mix facing the urban areas, provided a basket of risk solutions to local governments of all levels, and achieved a premium income of RMB10.87bn, up by 43.3%
- Built "Urban Wanxiang Cloud" platform with various sub platforms facing different scenarios, i.e. "Safe Factory", "Smart Construction Site" and "Elevator Guardian"
- Introduction of catastrophe insurance series products, such as natural disaster public liability insurance products "Shouhubao", "Zongzhibao" and "Fengyubao"



# Improving Supply-side Quality and Capability via "4 strategic programs"

**Urban Public Insurance Solution**  **Rural Revitalization Insurance** Solution

#### **Industry and Customer Service** Programs

#### **Product and** Service R&D **Programs**

**Motor Insurance Reform Profitability Improvement** Plan

 $\bullet \bullet \bullet$ 

**Carlife Ecosystem** 

 $\bullet \bullet \bullet$ 

**Industry Insurance Solution** 

Distribution **Channel and** Institution **building Programs** 

**Investment and** Industry R&D **Programs** 

**Intellectual Property Insurance Plan** 

 $\bullet \bullet \bullet$ 

**Corporate Customer Collaborative Medical Room** 

 $\bullet \bullet \bullet$ 

**1000 Medical Institution Cooperation Plan** 

• • •

Focus on three aspects, i.e. transformation and reform, development capability and operating efficiency



# Effective Management to Reduce Cost and Improve Efficiency

Centralized procurement, audit and data Integration

**Cost Reduction** 

- Group's business and administrative expenses dropped -16.7%
- Group's large procurement cost cut down by -14.0%
- PICC P&C' s operating expense ratio down by -5.2%

Optimization of operating management process at subsidiaries

Enhancing interaction across channels

## **Efficiency Improvement**

- PICC P&C's operating management capability improved, with a premium per capita of RMB2.82mn, up by +8.4%
- PICC Life's agent quality improved, with monthly first-year regular premium per capita up by +20.8%
- Cross-selling premiums reached RMB20bn, up by +20.8%



# **Accelerating Digitalization to Empower Front-line** Business

#### Underwriting

Loss Reduction

-Sales via the integrated sales support platform "e-PICC" increased by 27.4%

-PICC APP has served almost 23mn customers, with premium income nearly doubled

-Integrating new media marketing platforms in group level, with followers of PICC official accounts on Short video live streaming platforms exceeding 3.2 mn, and media exposure over 70 mn times

- "Jia An Pei" and "Bang Xiu **Pei**", online spare parts platforms, empowered motor insurance in claims and loss reduction

-Integration of health insurance claims data laid a solid foundation for intelligent underwriting and risk control

#### Claim Settlement

-Online claims ratio of motor insurance reached 87.2%, while household vehicle customer online ratio increased to 93.5%

-Developing intelligent loss assessment system with accuracy over 80%, improving service efficiency through standardized and transparent functions

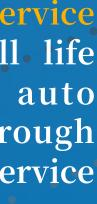
-Developing "Yun Zhi Bao" APP, enhancing the connection and management of agriculture insurance distribution and service networks

#### Service

-Developing multi-scenario intelligent voice service, with outbound calls over 66 mn -Developing PICC Carlife Service providing full. life Platform, circle services to our auto insurance customers through further integrated auto service resources

-Online road rescue service was available on PICC app and PICC Wechat Official Account, further improving customer experience







## Enhancing Customer Loyalty via "Warmth Project"



Individual customers

Corporate 5.81mm

95518 customer service center has been awarded "The Best Call Center" for 14 consecutive years

Household vehicle customer online ratio 93.5%, +4.5ppts Individual non-motor customer online ratio 76.0%, +11.1ppts

85mn customers served through online platforms such as PICC APP, WeChat official account and official website

## +7.8%275.11mm

+ 5.6%





# **Comprehensively Enhancing Risk Prevention and Control Capability**

**Commencing inspection of existing risks** 

**Improving liquidity risk prediction and solution** 

**Enhancing operating and investment risk control** 

**Strengthening governance of frontline institutions** 







# **Increasing Dividends and Return to Shareholders**



Group' s cash dividends per share in the last three years

**Recent A-share dividend yield** 



Cash dividends CAGR in the last 3 years





# **Proactively Fulfilling Social Responsibility**

#### RMB1,694tn

Total sum insured

#### **RMB336.7bn**

Total claims paid

**Poverty alleviation fund of** RMB44mn

## **RMB56.33mn**

spent on consuming products from poverty-stricken areas

Undertook over 1,500 social security programs Served over 800mn cases

**Provided risk protection to** 80.64mn peasant households with sum insured of RMB2.7tn

Underwrote 440mn mu of three major staple food grains 250mn swines **1.16bn** mu of forests

**Environmental pollution** liability insurance sum insured of RMB17.4bn

Vaccine insurance provided risk protection to 140mn people and 61,000 institutions With sum insured of RMB1.5tn

Higher ESG rating from MSCI







# **Insurance Partner of Beijing Winter Olympics and** Paralympics

## Upholding the "Green, Shared, Open and Clean" Initiative

Providing 49,000 individuals, 4,200 motor vehicles, and 41 venues

with exclusive insurance solutions covering comprehensive liability insurance, P&C insurance, motor insurance and accident & health insurance, etc.









# Segment Overview

# **P&C: Results Highlights**

Gross Written Premiums	Net P
RMB449.53bn	RMB22
+ 3.8%	+ 8.

**Combined Ratio** 

99.5%

Outperformed the Industry

Total Investment Yield

Note: "P&C" refers to PICC P&C, not including PICC HK, unless otherwise stated.



Profit

2.59bn

.4%

**Net Assets** 

### RMB205.41bn + 8.4%

5.0%

+ 0.2ppt

**Annual Cash Dividends** RMB0.407 per share **Dividend** Payout Ratio 40.1%

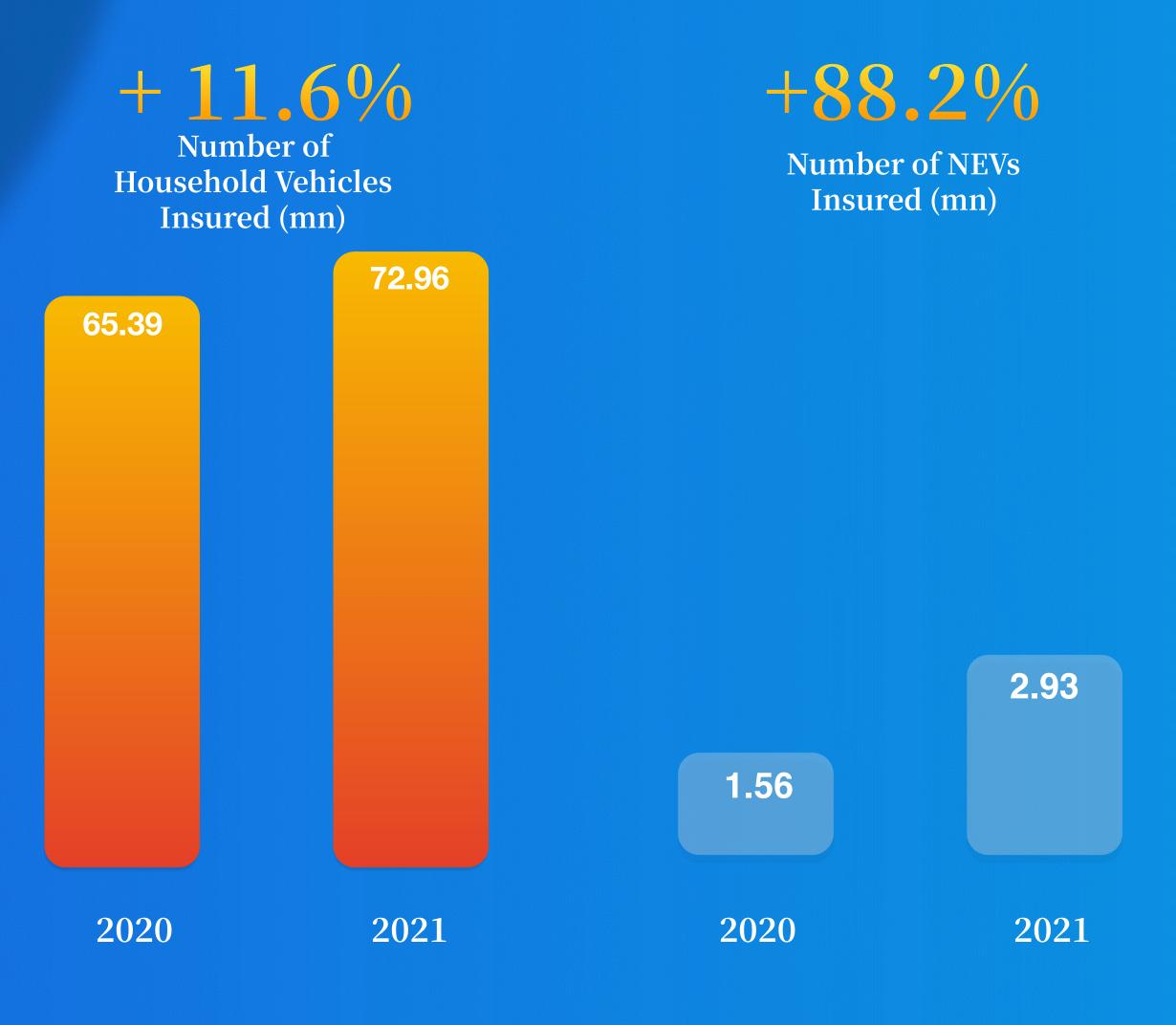




Motor Insurance Business Consolidated Advantages and Achieved Healthy Development

Number of Vehicles Insured

88.77mn +9.6%







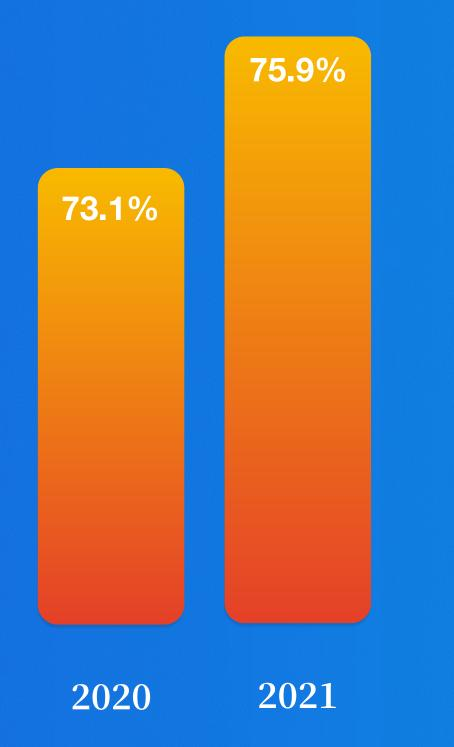
## **Continued Structural** Improvement in Motor Insurance

68.6%

2019



#### **Renewal rate of household Vehicle Insurance**



Market share in household Vehicle insurance

33.8%

The contribution of household vehicles to motor insurance premiums rose to 71.4% + 1.0ppt

The number of household vehicles insured accounted for 82.2% of the total number

+ 1.5ppts

Household vehicle customers online ratio 93.5%

+4.5ppts



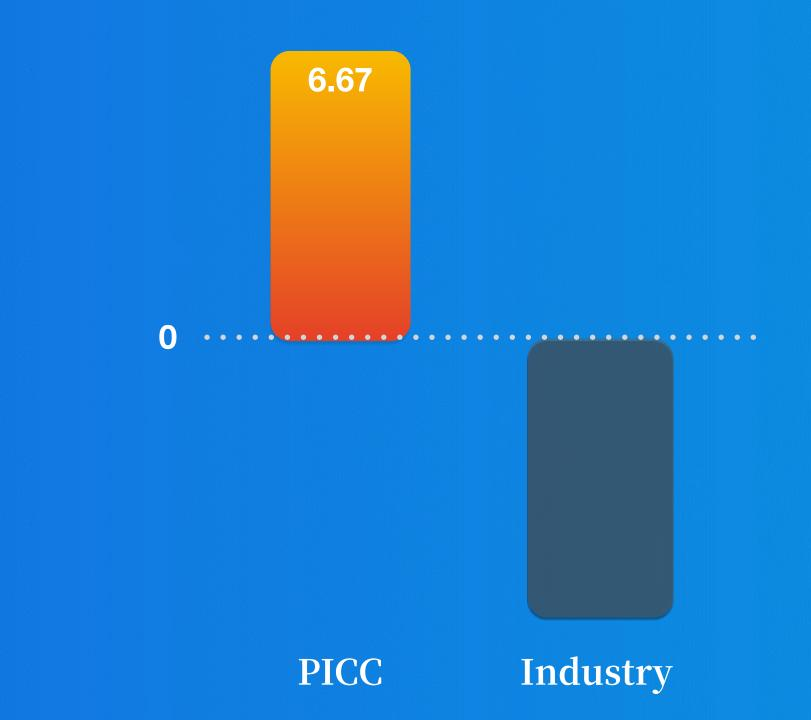
# Motor Insurance Profitability Outperformed the Industry

#### Combined ratio 97.3%





# Outperformed the industry





# **Continued Rapid Growth of Non-motor Insurance**

(RMB bn)

Non-motor premium income



Non-motor insurance breakdown

Government 48.7%

**Inclusive** finance 0.02%

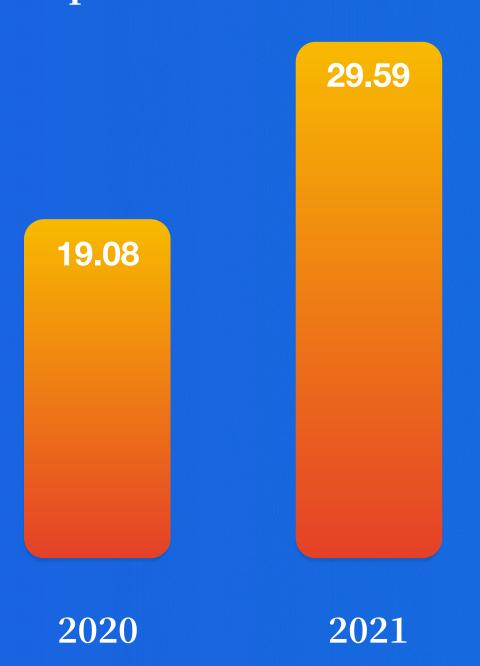
> Individual 15.3%

Corporate 36.0%



# Significant Potential in High Quality Individual Insurance

+ 55.1% Individual insurance premium income





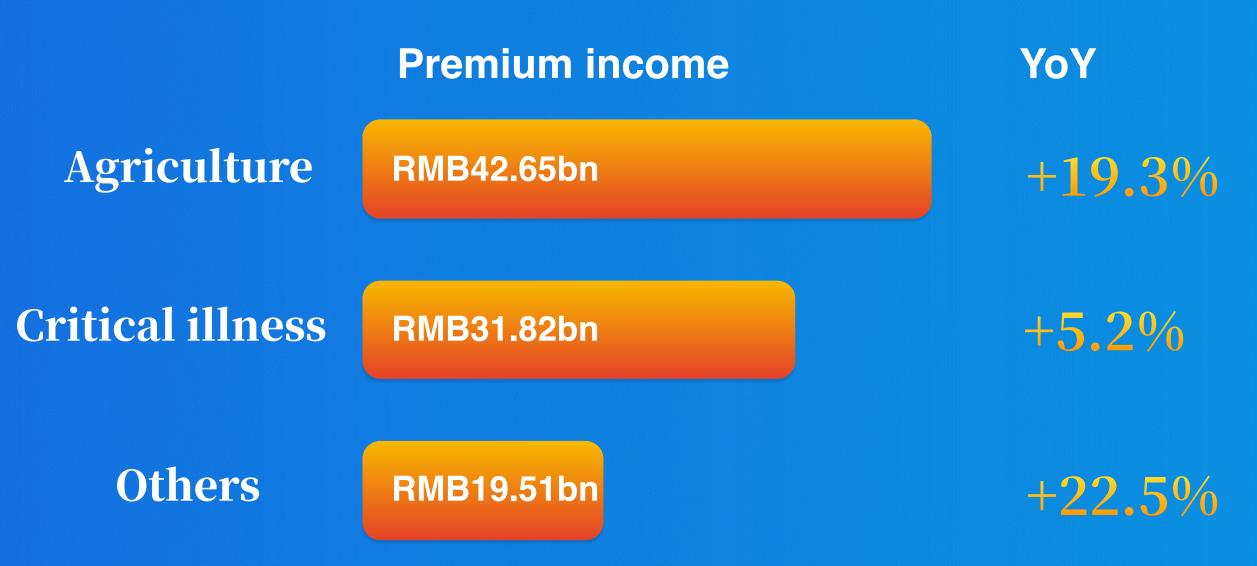


# Government Insurance Maintaining Relatively Fast Growth

+ 14.7%

Government insurance premium income





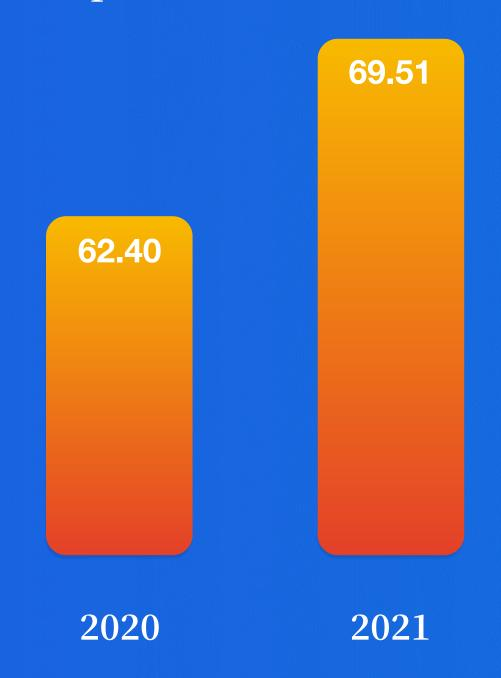


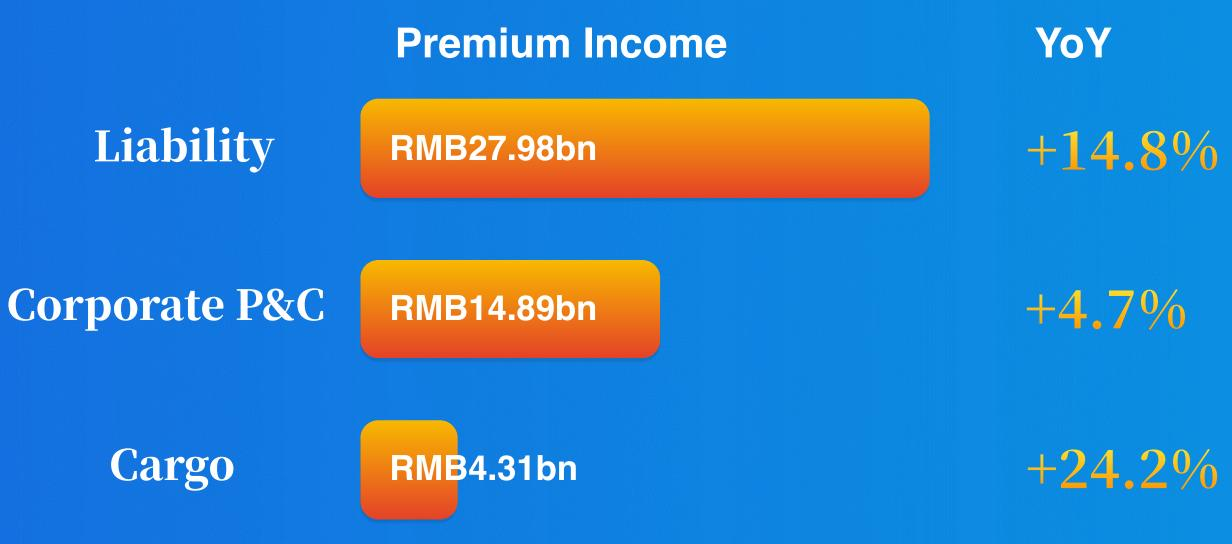


## **Corporate Insurance Adopted Multiple Measures** to Improve Underwriting Profitability (RMB bn)

+11.4%

**Corporate insurance** premium income





#### Measures to improve profitability

Reshape sales model •Upgrade product supply

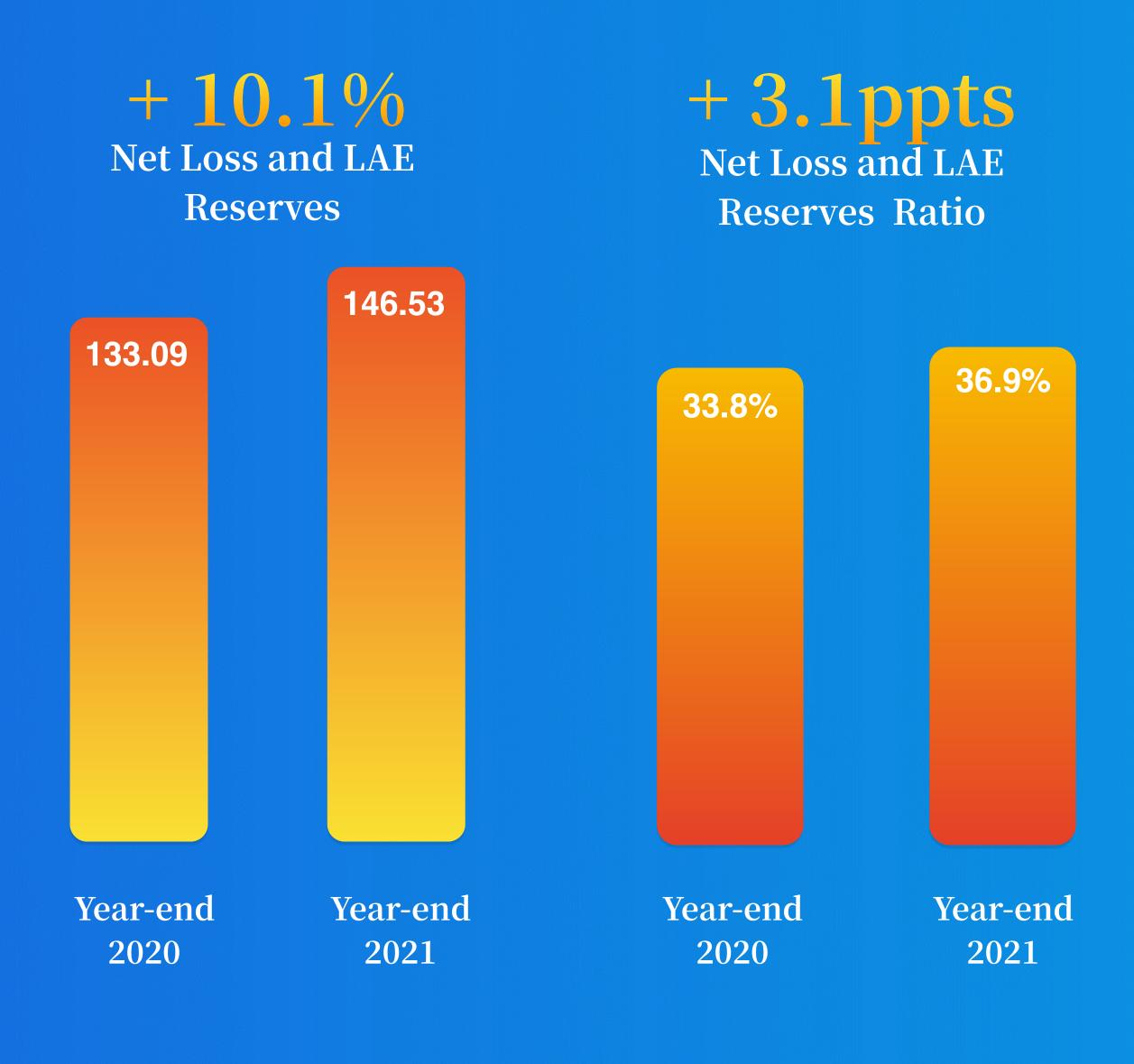
Enhance cost management Optimize business structure





# Sufficient Net Loss and LAE Reserves

(RMB bn)



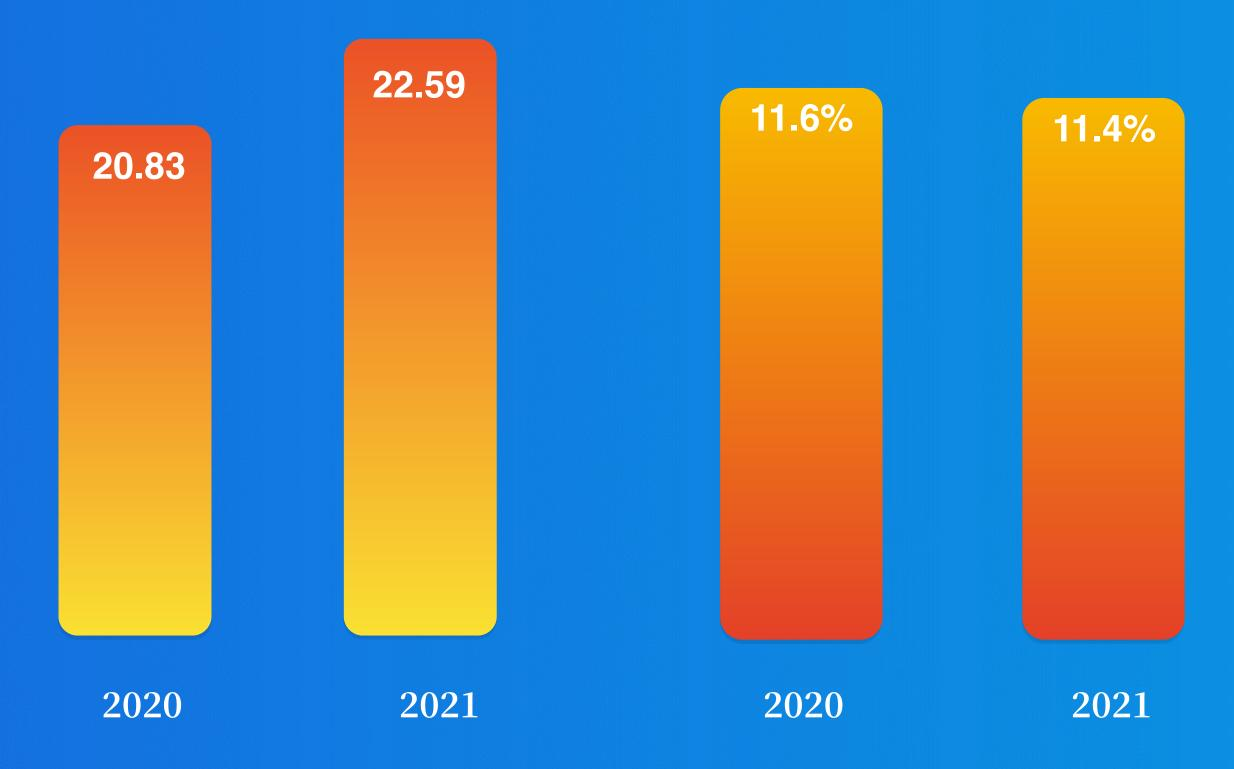


# Further Improvement in Net Profit

(RMB bn)

#### +8.4%Net profit

#### Stable ROE





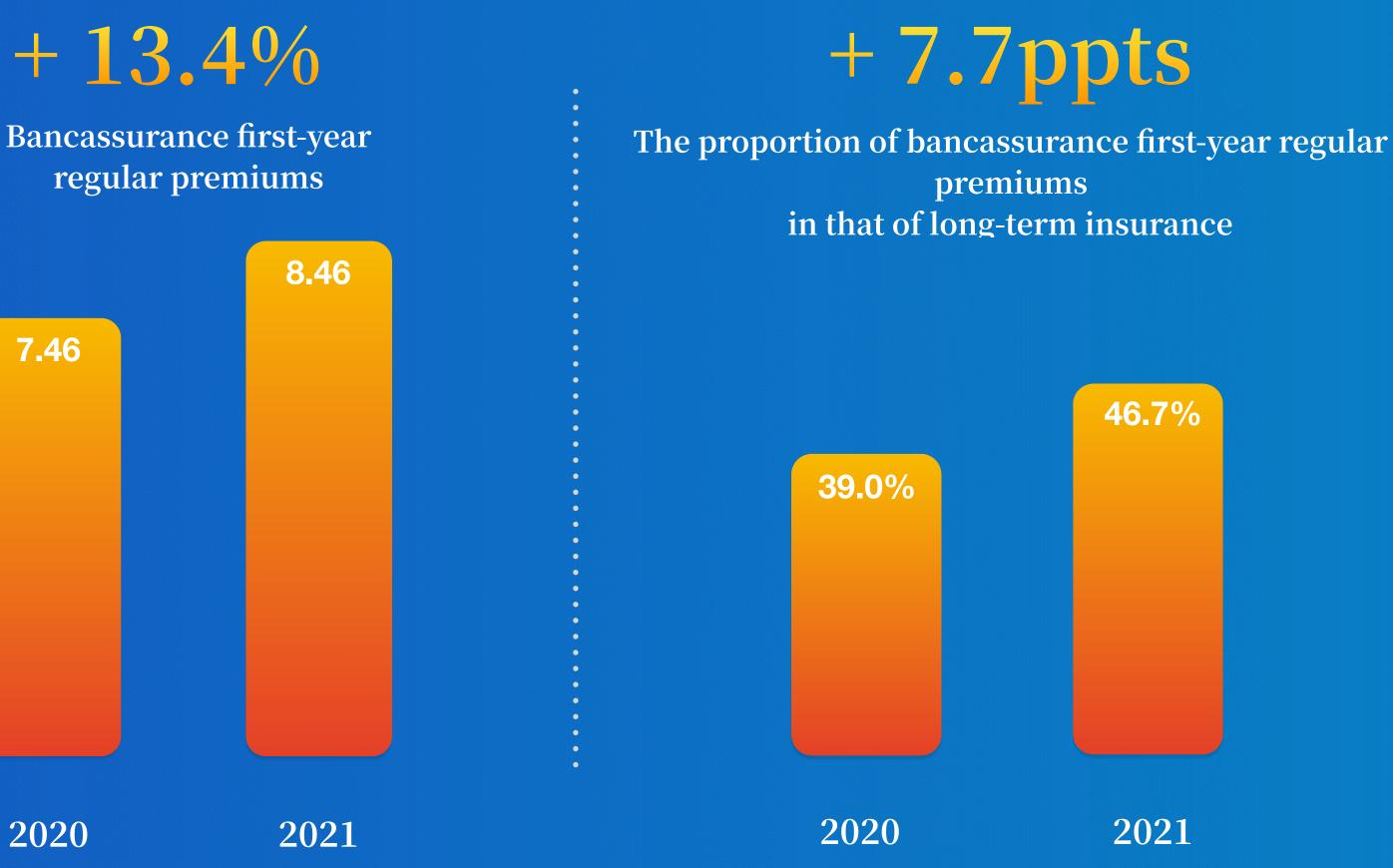
# Life Insurance: Stable Development

(RMB bn)

#### **RMB96.85**bn **GWPs** Renewal **RMB47.68**bn GWPs

**Positive** YoY Growth

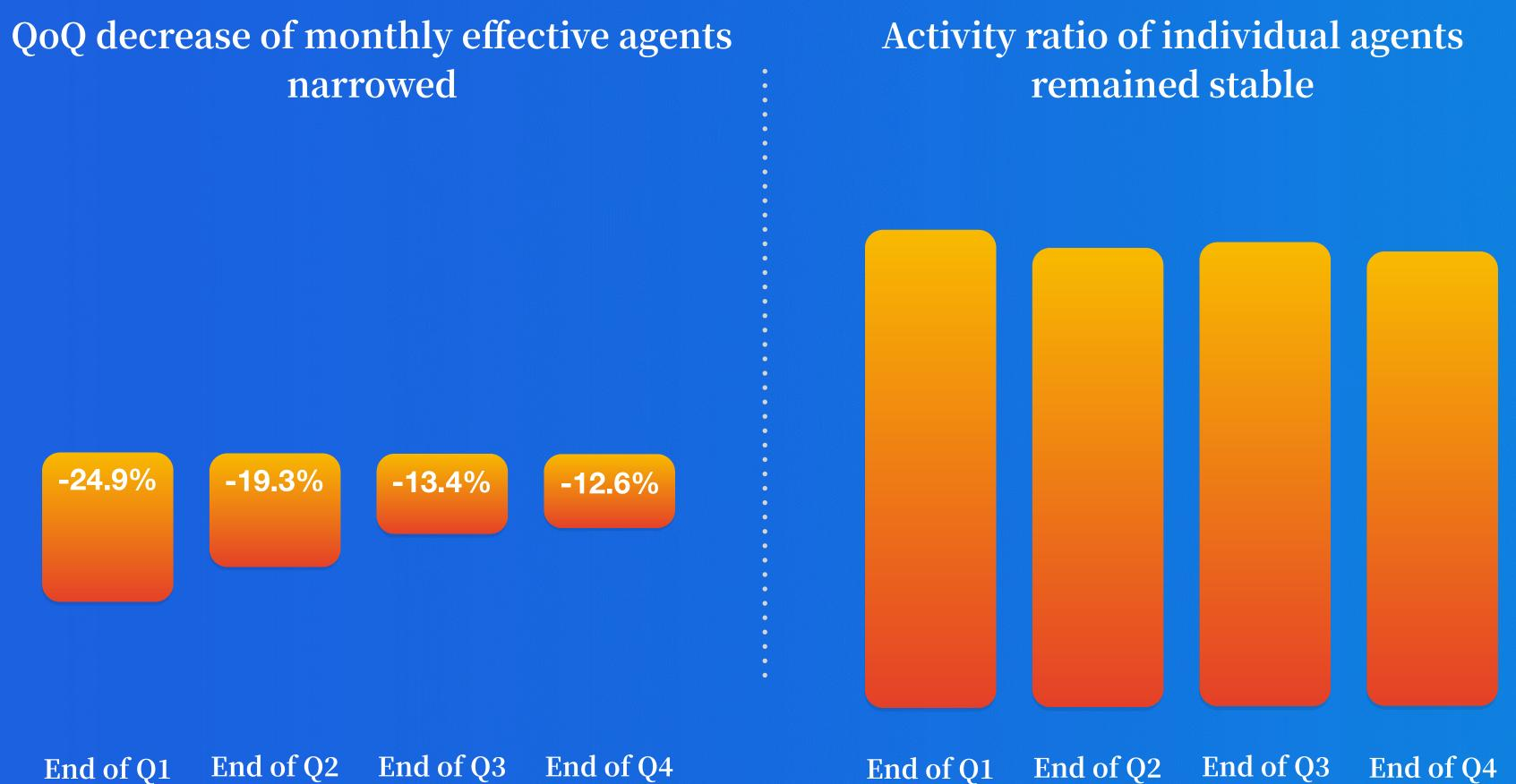
7.46







# **QoQ Decrease of Individual Agents Narrowed**



# +20.8%

monthly first-year regular premiums per agent

+1.8%

monthly income per agent









# **Continued Improvement in Profitability**

(RMB bn)



**Total profit** 



#### + 8.9%


#### **Embedded** Value







# **Cash flow from Operating Activities Significantly** Improved



Net cash flow from operating activities

# RMB45.77bn

# +363.40





# Exploring the Blue Ocean of Third-Pillar Elderly Care

## RMB94.97mn

Accumulated GWPs of Exclusive Commercial Pension Insurance as of the end of Feb 2022

#### Huge potential

Third pillar

**First pillar** 

Second pillar

#### Three Top Rankings in the Industry

The first policy sold in the industry

The first policy sold in the industry to flexible employees in new business models The No 1 of policies sold in the

The No.1 of policies sold in the industry





# **Proactively Exploring New Paths for High-quality** Development

### Focus on Building an "Iron Triangle" of Customers, **Agents and Products**

**Offer whole life insurance and** high-end healthcare insurance products to high-end customers

**Offer basic products such as** critical illness insurance to the general public

**Offer savings products such as** annuities to middle class customer group





### Health Insurance: Operating Results Hit Record-high

(RMB bn)



+8.8%

**New Business Value** 

0.77









### Online Health Insurance Maintaining Leading Position

(RMB bn)

Total written premiums + 13.9% of online business



# 9.45 mn Accumulative customers

New customers

50.73 mn





#### **Product Diversification Strategy in Online Health** Insurance Showing Results (RMB bn)

Further structural optimization of online health insurance



Long-term regular critical illness insurance +0.9ppt

> Short-term health insurance -0.4ppt

**Renewal guaranteed long**term healthcare insurance -0.5ppt

#### 2020



Renewal guaranteed long-term healthcare insurance

Long-term regular critical illness insurance

14.44

premiums



Long-term critical illness insurance premiums RMB1.65bn



Short-term health insurance





### **Continuous and In-depth Participation in National** Healthy China Strategy

#### Participation in social security governance



- Undertaking 359 social security projects including critical illness insurance, supplementary medical insurance, etc., serving 190mn customers Innovative outpatient chronic and special
  - disease business, serving 520,000 customers

#### Serving healthy corporate initiative

- Providing "Group" employee benefit services



insurance + healthcare" solutions, offering onestop health and healthcare

Building collaborative medical rooms, with premium income of RMb120mn, surged 208% **Offering health** management services



- Cooperation plan with over 1,000 medical institutions, offering health management services to 4.59mn customers, up by 6.8%
- Service income reached RMB110mn, up by 69.6%





### **PICC RE: Rapid Increase in Premiums and Profit**

(RMB bn)

### **Reinsurance premiums** RMB6.81bn + 31.2%

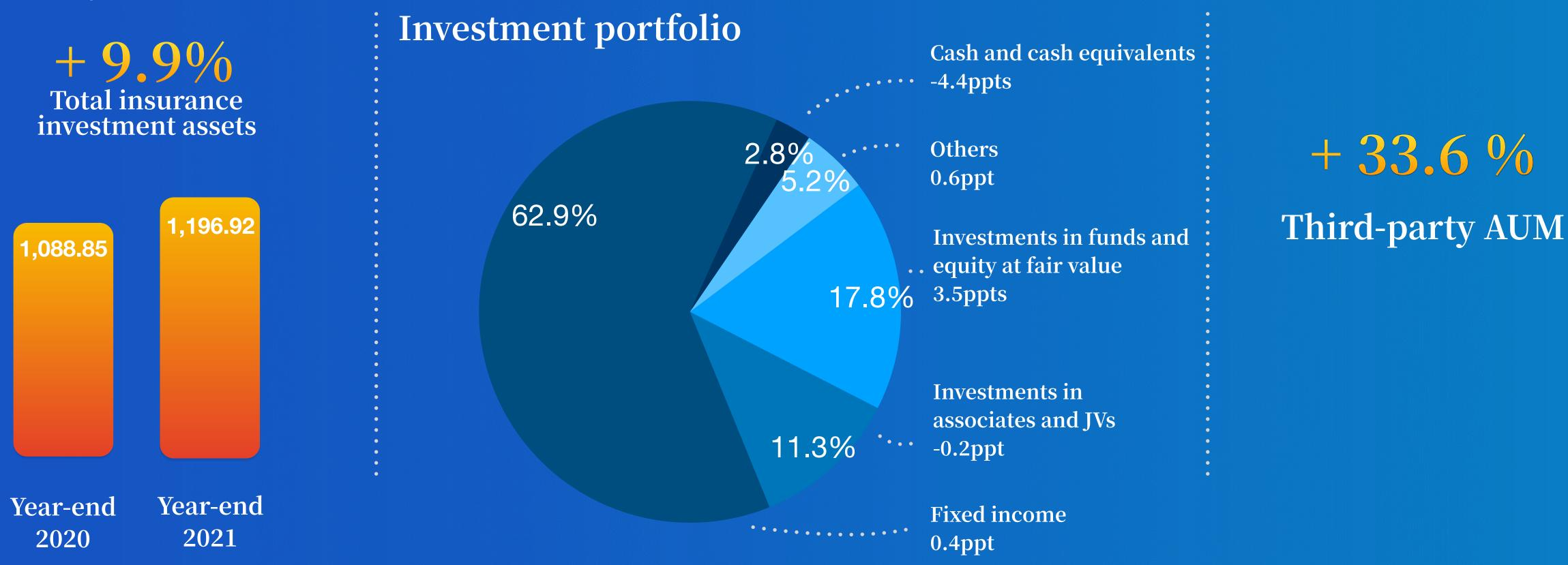
**Reinsurance protection to** offshore wind power, chip and semiconductor, Beijing Winter Olympics, COVID-**19 vaccine, Greater Bay** Area, etc.







(RMB bn)



Note: 1) "Fixed income" primarily includes term deposits, debt securities, debt investment schemes, Tier 2 capital instruments, WMPs, capital guaranteed deposits, pledged loans, trust products, and asset management products; 2) "Others" primarily includes investment properties, equity investment schemes, reinsurance arrangements classified as investment contracts, non-listed equity investments and derivative financial assets, etc.; 3) Figures are rounded off and may not add up.

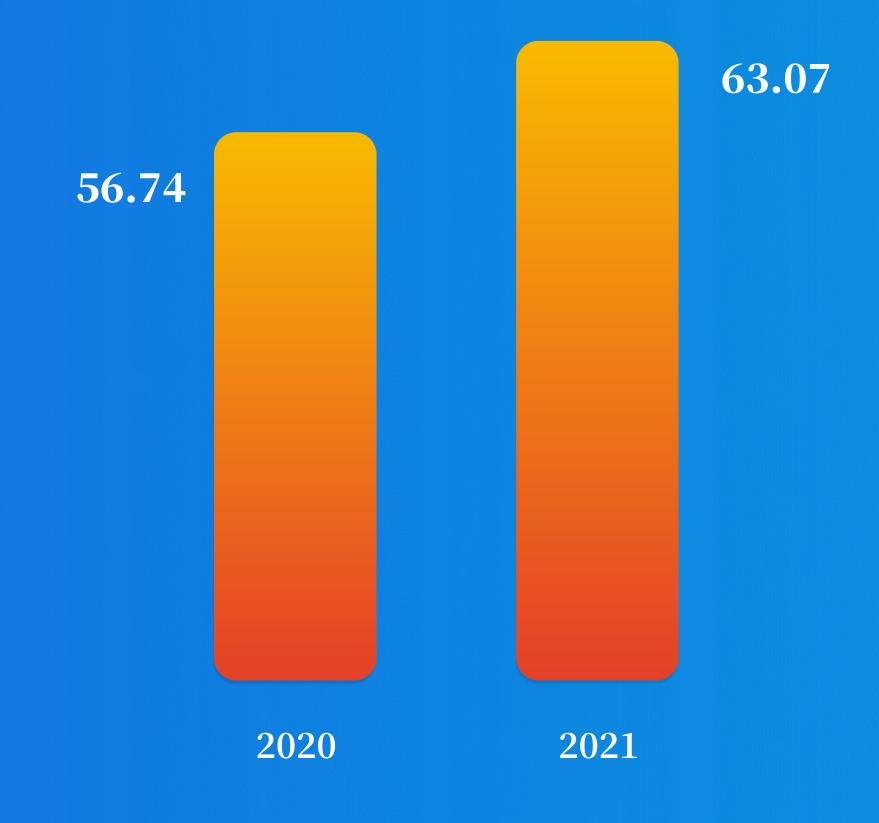
### **Asset Management: Prudent and Steady Investment**



## Rapid Growth of Total Investment Income

(RMB bn)

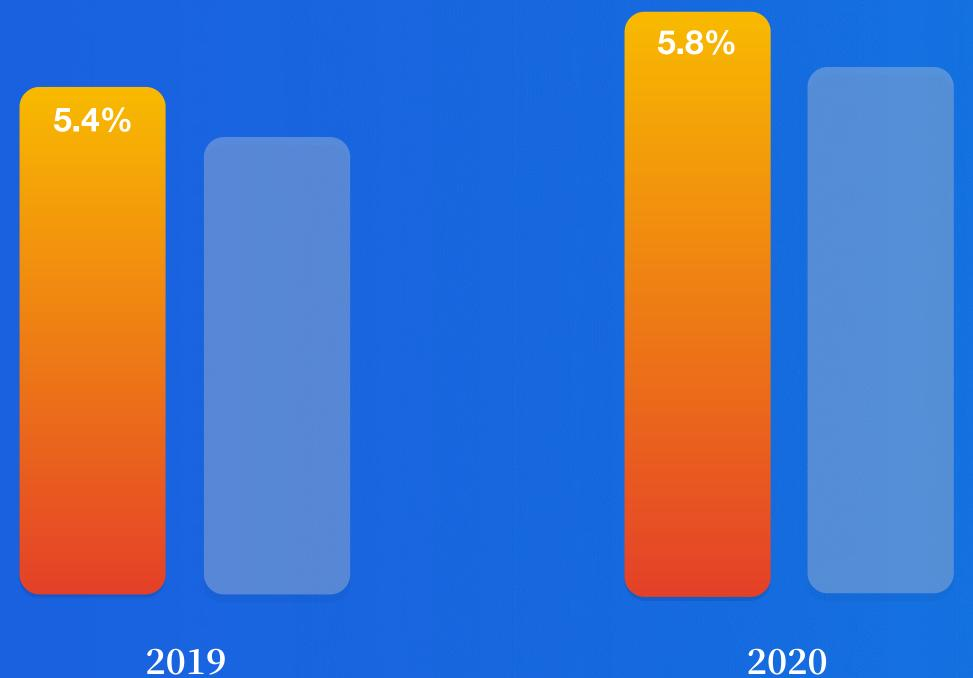








### **Total Investment Yield**



2019

#### Note: standard deviation based on data since 2005









#### **Standard deviation**

2021



### Investment Risk Under Control

#### **Bond Investments**

All issuers rated at AA/ A-1 or above,99.8% with **AAA ratings** 

**Credit risk's under** control, with industry exposures diversified for credit bonds

#### :Alternative Investments: Equity Investments

98.3% with AAA external ratings Active credit enhancement, including guarantees, repurchase, gross-up, etc.

**Upholding "long-term** value investment" strategy, with equity investment positions prudently controlled



### **PICC Pension: Significant Growth in Assets under Management and Entrusted Assets**

#### +54.6% RMB385.2bn

AUM

6.4%

Total investment yield of enterprise annuity RMB116.2bn Entrusted

**30.2**%

Assets

Accelerated growth of Second Pillar entrusted enterprise annuities business

2 Active R&D of Third Pillar private pension and commercial pension insurance products

Continuous improvement in professional investment capabilities



## **PICC Financial Service: Significant Results in Empowering Insurance Business**

Effectively Empowering Insurance Business **Empowering insurance sales** 

**Empowering claims and** loss reduction

**Empower online customer service** 

**Broaden Business** 

**Obtained payment license** 

Launched online trading platform facing poverty-stricken areas

Premiums facilitated: RMB1.92bn, +120.7%RMB1.91bn loss reduction by "Jia An Pei" 89 outbound call scenarios and 66.85mn outbound calls, +72.0%

> Launched online Salvage Value management platform

**Solutions for intensive operation and** intelligent transformation of 95518 customer service center









### **PICC Tech: Accelerating Tech Force Building**

### Positioning

- Tech resource integration and  $\bigcirc$ management platform
- Tech operation and service sharing platform
- Tech service value creation  $\bigcirc$ platform

### Goal

- Building a concentrated, shared, safe and efficient tech system
- Transformation of traditional financial services
- All-dimensional, wholeprocess digital transformation of the Group



### Meeting your demands and warming your hearts

## Do it now and get it done

O B A





#### **Appendix: Differences between CAS and IFRS**

Item	Net Profit Attributable to Equity Holder of the Company		Net Assets Attributable to Equity Holder of the Company	
	2021	2020	As of Dec 31, 2021	As of Dec 31, 2020
Under CAS	21,638	20,069	219,132	202,194
Items and adjustments under IFRS				
Catastrophe reserves of agricultural insurance	-200	22	226	424
Impact of such adjustments on deferred income tax	50	-5	-57	-106
Insurance contracts reclassified as investment contracts	-12	-50	-45	-32
Under IFRS	21,476	20,036	219,256	202,480

#### (RMB mn)



### Appendix: Key Financials of PICC Group (CAS)

(RMB mn, unless otherwise noted)	
Gross written premiums	5
Of which: PICC P&C	2
PICC Life	
PICC Health	
Total profit	
Net profit attributable to equity holders	
EPS (RMB)	
Weighted average return on equity	
Total investment yield(annualized)	
PICC P&C combined ratio (%)	
New business value of PICC Life	
New business value of PICC Health	
(RMB mn, unless otherwise noted)	As of D
Total assets	1,3
Total liabilities	1,0
Net assets attributable to equity holders	2
Book value per share (RMB)	
<b>Embedded</b> value of PICC Life	1
Embedded value of PICC Health	]

2021	2020	Change (%)
585,423	563,606	3.9
449,533	433,187	3.8
96,847	96,188	0.7
35,816	32,257	11.0
35,893	31,644	13.4
21,638	20,069	7.8
0.49	0.45	7.8
10.3	10.4	Down by 0.1ppt
5.8	5.8	Flat
99.5	98.9	Up by 0.6ppt
3,227	5,429	-40.6
765	703	8.8
Dec 31, 2021	As of Dec 31, 2020	Change (%)
1,376,402	1,255,461	9.6
L,079,697	982,325	9.9
219,132	202,194	8.4
4.96	4.57	8.4
111,431	102,297	8.9
16,176	14,947	8.2



### Appendix: Key Financials of PICC Group (IFRS)

(RMB mm, unless otherwise noted)	2021	2020	Change (%)
Gross written premiums	585,425	563,608	3.9
Of which: PICC P&C	449,533	433,187	3.8
PICC Life	96,849	96,190	0.7
PICC Health	35,816	32,257	11.0
Net profit	30,370	28,233	7.6
Net profit attributable to equity holders	21,476	20,036	7.2
EPS (RMB)	0.49	0.45	7.2
Weighted average return on equity	10.2	10.4	Down by 0.2ppt
Total investment yield	5.8	5.8	Flat
PICC P&C combined ratio (%)	99.6	98.9	Up by 0.7ppt
New business value of PICC Life	3,227	5,429	-40.6
New business value of PICC Health	765	703	8.8
(RMB mm, unless otherwise noted)	As of Dec 31, 2021	As of Dec 31, 2020	Change (%)
Total assets	1,376,857	1,256,064	9.6
Total liabilities	1,079,964	982,508	9.9
Net assets attributable to equity holders	219,256	202,480	8.3
Book value per share (RMB)	4.96	4.58	8.3
<b>Embedded value of PICC Life</b>	111,431	102,297	8.9
Embedded value of PICC Health	16,176	14,947	8.2

